



OKLAHOMA HORSE RACING COMMISSION AUDIT REPORT OF GAMING OPERATIONS WILL ROGERS DOWNS AND REMINGTON PARK

Contract Audit

October 2023

Cindy Byrd, CPA
State Auditor & Inspector

OKLAHOMA HORSE RACING COMMISSION AUDIT REPORT OF GAMING OPERATIONS WILL ROGERS DOWNS AND REMINGTON PARK OCTOBER 2023



Cindy Byrd, CPA | State Auditor & Inspector

2300 N. Lincoln Blvd., Room 123, Oklahoma City, OK 73105 | 405.521.3495 | www.sai.ok.gov

November 13, 2023

TO THE MEMBERS OF THE OKLAHOMA HORSE RACING COMMISSION

Transmitted herewith is the Audit Report of Gaming Operations for Will Rogers Downs and Remington Park for the month of October 2023. The report is the result of our monitoring and data accumulation in accordance with the State Auditor and Inspector's contract with the Oklahoma Horse Racing Commission (OHRC) and Title 3A of the Oklahoma Statutes for Gaming.

The goal of the State Auditor and Inspector is to promote accountability and fiscal integrity in state and local government. Maintaining our independence as we provide this service to the taxpayers of Oklahoma is of utmost importance.

We wish to take this opportunity to express our appreciation for the assistance and cooperation extended to our Office during our engagement.

Sincerely,

CINDY BYRD, CPA

OKLAHOMA STATE AUDITOR & INSPECTOR

TABLE OF CONTENTS

	PAGE
STATE AUDITOR AND INSPECTOR LETTER	4
TOTAL GAMING REVENUE	5
COMPARISON OF PRIOR MONTH AND PRIOR YEAR	6
YEAR TO DATE GAMING TOTALS	7
WILL ROGERS DOWNS REVENUE	8
REMINGTON PARK REVENUE	9
PRIOR TWELVE MONTH GRAPH	10



Cindy Byrd, CPA | State Auditor & Inspector

2300 N. Lincoln Blvd., Room 123, Oklahoma City, OK 73105 | 405.521.3495 | www.sai.ok.gov

TO THE MEMBERS OF THE OKLAHOMA HORSE RACING COMMISSION

We performed an audit in accordance with the OHRC Gaming Contract and Title 3A of the Oklahoma Statutes for Gaming. The information presented in this report is derived from gaming data obtained from the gaming vendors and licensees located at Will Rogers Downs and Remington Park for the month of October 2023.

Because our procedures do not constitute an audit conducted in accordance with generally accepted auditing standards, we do not express such an opinion on the information. This report relates only to this information and does not extend to any financial statements of the racetracks or racinos.

In planning and performing these procedures, we considered the internal control structure of the gaming departments; however, our procedures were substantially less in scope than the procedures we would have applied if we had been engaged to express an opinion on the internal controls. Accordingly, we do not express an opinion on their internal control structure.

Sincerely,

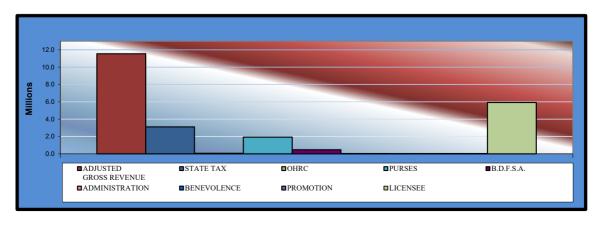
CINDY BYRD, CPA

OKLAHOMA STATE AUDITOR & INSPECTOR

November 13, 2023

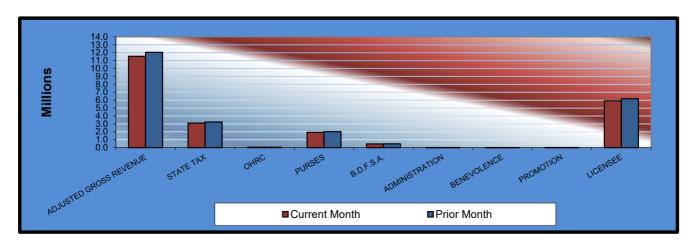
Gaming at Oklahoma Horse Racing Tracks Will Rogers Downs and Remington Park Total Gaming Revenue October 2023

Gaming Days This Month	<u>TOTAL</u> 62	WILL ROGERS DOWNS 31	REMINGTON PARK 31
Jammig Jaye Time menan	~-	.	•
Adjusted Gross Revenue	<u>\$11,550,996.95</u>	\$1,785,212.94	\$9,765,784.01
State Tax			
General Revenue Fund	372,990.77	21,422.55	351,568.22
Education Reform	2,735,265.72	157,098.74	2,578,166.98
Oklahoma Horse Racing Commission	57,754.98	8,926.06	48,828.92
Purse Fund			
<u>Purses</u>			
Thoroughbred	1,007,347.68	231,028.89	776,318.79
Quarterhorse	823,404.43	211,510.92	611,893.51
Paint & Appaloosa	98,239.98	23,501.21	74,738.77
Breeding Development Fund			
Special Account			
Thoroughbred	191,825.89	27,882.79	163,943.10
Quarterhorse	255,851.77	21,509.58	234,342.19
Paint & Appaloosa	21,677.37	2,389.95	19,287.42
<u>Administration</u>	40.000.04		0.040.74
Thoroughbred	12,299.21	2,655.50	9,643.71
Quarterhorse	11,069.29	2,389.95	8,679.34
Paint & Appaloosa	1,229.92	265.55	964.37
Benevolence	C 440 C4	4 207 75	4 004 00
Thoroughbred	6,149.61	1,327.75	4,821.86
Quarterhorse	5,534.65 614.97	1,194.98 132.78	4,339.67 482.19
Paint & Appaloosa Promotions	014.91	132.70	402.19
Thoroughbred	12,299.21	2,655.50	9,643.71
Quarterhorse	11,069.29	2,389.95	8,679.34
Paint & Appaloosa	1,229.92	265.55	964.37
·	.,5.62	_55.00	551.61
Licensee	\$5,925,142.29	\$1,066,664.74	\$4,858,477.55



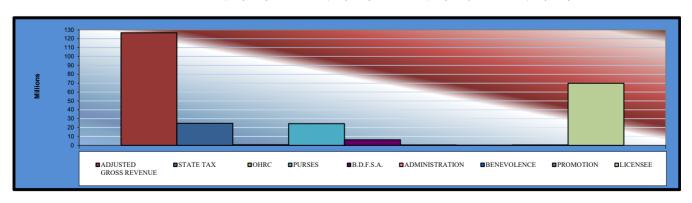
Gaming at Oklahoma Horse Racing Tracks Will Rogers Downs and Remington Park Comparison of Prior Month and Prior Year October 2023

Gaming Days	TOTAL 62	PRIOR MONTH 60	% <u>CHANGE</u> 3.33%	October <u>2022</u> 62	% <u>CHANGE</u> 0.00%
Adjusted Gross Revenue	\$11,550,996.95	\$12,057,625.09	-4.20%	\$12,667,039.49	-8.81%
State Tax General Revenue Fund Education Reform	372,990.77 2,735,265.72	389,324.26 2,855,044.51	-4.20% -4.20%	409,218.09 3,000,932.70	-8.85% -8.85%
Oklahoma Horse Racing Commission	57,754.98	60,288.12	-4.20%	63,335.20	-8.81%
Purse Fund					
Purses The annual hand	4 007 047 00	4 054 504 04	4.040/	4 404 000 04	0.700/
Thoroughbred Quarterhorse	1,007,347.68 823,404.43	1,051,584.04 859,579.41	-4.21% -4.21%	1,104,282.31 902,520.12	-8.78% -8.77%
Paint & Appaloosa	98,239.98	102,554.75	-4.21% -4.21%	107,688.30	-8.77%
Breeding Development Fund	90,209.90	102,334.73	-4.2170	107,000.30	-0.7770
Special Account					
Thoroughbred	191,825.89	200,238.13	-4.20%	210,369.09	-8.81%
Quarterhorse	255,851.77	267,060.55	-4.20%	280,666.15	-8.84%
Paint & Appaloosa	21,677.37	22,627.46	-4.20%	23,776.84	-8.83%
Administration	,-	,-		,	
Thoroughbred	12,299.21	12,839.20	-4.21%	13,483.61	-8.78%
Quarterhorse	11,069.29	11,555.28	-4.21%	12,135.24	-8.78%
Paint & Appaloosa	1,229.92	1,283.92	-4.21%	1,348.36	-8.78%
<u>Benevolence</u>					
Thoroughbred	6,149.61	6,419.60	-4.21%	6,741.80	-8.78%
Quarterhorse	5,534.65	5,777.64	-4.21%	6,067.62	-8.78%
Paint & Appaloosa	614.97	641.96	-4.20%	674.18	-8.78%
<u>Promotions</u>					
Thoroughbred	12,299.21	12,839.20	-4.21%	13,483.61	-8.78%
Quarterhorse	11,069.29	11,555.28	-4.21%	12,135.24	-8.78%
Paint & Appaloosa	1,229.92	1,283.92	-4.21%	1,348.36	-8.78%
Licensee	\$5,925,142.29	\$6,185,127.86	-4.20%	\$6,496,832.67	-8.80%



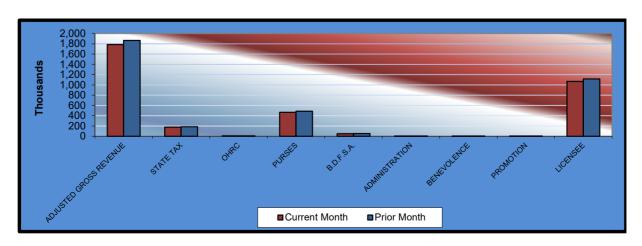
Gaming at Oklahoma Horse Racing Tracks Will Rogers Downs and Remington Park Year to Date Gaming Totals Comparison October 2023

	WILL ROGERS	REMINGTON	2023	2022	%
	DOWNS	PARK	TOTAL	TOTAL	70 CHANGE
Gaming Days This Year	304	304	608	608	0.00%
July Committee					0.0070
Adjusted Gross Revenue	\$18,529,505.55	\$108,065,579.08	\$126,595,084.63	\$126,686,220.02	-0.07%
State Tax					
General Revenue Fund	222,354.05	2,750,360.85	2,972,714.90	2,985,919.62	-0.44%
Education Reform	1,630,596.49	20,169,312.87	21,799,909.36	21,896,744.14	-0.44%
Oklahoma Horse Racing Commission	92,647.52	540,327.90	632,975.42	633,431.10	-0.07%
Purse Fund					
<u>Purses</u>					
Thoroughbred	2,180,449.68	10,603,038.13	12,783,487.81	12,770,056.56	0.11%
Quarterhorse	1,996,239.28	8,357,301.49	10,353,540.77	10,336,136.81	0.17%
Paint & Appaloosa	221,804.38	1,020,789.42	1,242,593.80	1,241,008.85	0.13%
Breeding Development Fund					
Special Account					
Thoroughbred	263,157.70	2,239,150.91	2,502,308.61	2,504,317.62	-0.08%
Quarterhorse	203,007.37	3,200,668.65	3,403,676.02	3,410,799.93	-0.21%
Paint & Appaloosa	22,556.36	263,429.51	285,985.87	286,428.61	-0.15%
<u>Administration</u>					
Thoroughbred	25,062.65	131,714.77	156,777.42	156,660.25	0.07%
Quarterhorse	22,556.36	118,543.28	141,099.64	140,994.24	0.07%
Paint & Appaloosa	2,506.26	13,171.46	15,677.72	15,666.02	0.07%
Benevolence					
Thoroughbred	12,531.30	65,857.38	78,388.68	78,330.12	0.07%
Quarterhorse	11,278.18	59,271.64	70,549.82	70,497.11	0.07%
Paint & Appaloosa	1,253.14	6,585.74	7,838.88	7,833.00	0.08%
<u>Promotions</u>					
Thoroughbred	25,062.65	131,714.77	156,777.42	156,660.25	0.07%
Quarterhorse	22,556.36	118,543.28	141,099.64	140,994.24	0.07%
Paint & Appaloosa	2,506.26	13,171.46	15,677.72	15,666.02	0.07%
Licensee	\$11,571,379.56	\$58,262,625.57	\$69,834,005.13	\$69,838,075.53	-0.01%



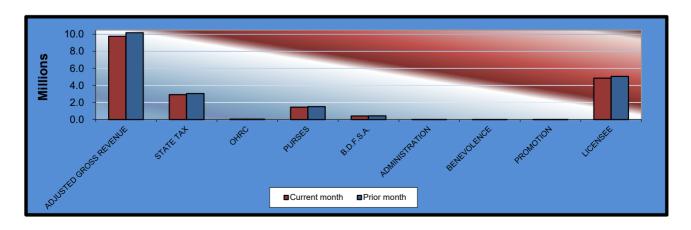
Gaming at Oklahoma Horse Racing Tracks Will Rogers Downs and Remington Park Will Rogers Downs Revenue October 2023

Will Rogers Downs Gaming Days	CURRENT MONTH 31	PRIOR MONTH 30	% <u>CHANGE</u> 3.33%	October <u>2022</u> 31	% CHANGE 0.00%
Adjusted Gross Revenue	\$1,785,212.94	\$1,864,593.80	-4.26%	\$1,949,805.27	-8.44%
State Tax					
General Revenue Fund	21,422.55	22,375.13	-4.26%	23,397.66	-8.44%
Education Reform	157,098.74	164,084.25	-4.26%	171,582.87	-8.44%
Oklahoma Horse Racing					
Commission	8,926.06	9,322.96	-4.26%	9,749.02	-8.44%
Purse Fund					
Purses					
Thoroughbred	231,028.89	241,301.76	-4.26%	252,329.17	-8.44%
Quarterhorse	211,510.92	220,915.93	-4.26%	231,011.71	-8.44%
Paint & Appaloosa	23,501.21	24,546.21	-4.26%	25,667.97	-8.44%
Breeding Development Fund	·	•		·	
Special Account					
Thoroughbred	27,882.79	29,122.62	-4.26%	30,453.52	-8.44%
Quarterhorse	21,509.58	22,466.02	-4.26%	23,492.72	-8.44%
Paint & Appaloosa	2,389.95	2,496.22	-4.26%	2,610.30	-8.44%
<u>Administration</u>					
Thoroughbred	2,655.50	2,773.58	-4.26%	2,900.34	-8.44%
Quarterhorse	2,389.95	2,496.22	-4.26%	2,610.30	-8.44%
Paint & Appaloosa	265.55	277.36	-4.26%	290.03	-8.44%
<u>Benevolence</u>					
Thoroughbred	1,327.75	1,386.79	-4.26%	1,450.17	-8.44%
Quarterhorse	1,194.98	1,248.11	-4.26%	1,305.15	-8.44%
Paint & Appaloosa	132.78	138.68	-4.25%	145.02	-8.44%
<u>Promotions</u>					
Thoroughbred	2,655.50	2,773.58	-4.26%	2,900.34	-8.44%
Quarterhorse	2,389.95	2,496.22	-4.26%	2,610.30	-8.44%
Paint & Appaloosa	265.55	277.36	-4.26%	290.03	-8.44%
Licensee	\$1,066,664.74	\$1,114,094.80	-4.26%	\$1,165,008.65	-8.44%



Gaming at Oklahoma Horse Racing Tracks Will Rogers Downs and Remington Park Remington Park Revenue October 2023

Remington Park	CURRENT	PRIOR	%	October	%
Gaming Days	<u>MONTH</u> 31	<u>MONTH</u> 30	<u>CHANGE</u> 3.33%	<u>2022</u> 31	<u>CHANGE</u> 0.00%
Carriing Days	31	30	3.3370	31	0.0070
Adjusted Gross Revenue	9,765,784.01	\$10,193,031.29	-4.19%	\$10,717,234.22	-8.88%
Adjusted Gloss Revende	9,705,764.01	\$10,193,031.29	-4.1970	\$10,717,234.22	-0.0070
State Tax					
General Revenue Fund	351,568.22	366,949.13	-4.19%	385,820.43	-8.88%
Education Reform	2,578,166.98	2,690,960.26	-4.19%	2,829,349.83	-8.88%
Oklahoma Horse Racing					
Commission	48,828.92	50,965.16	-4.19%	53,586.18	-8.88%
Purse Fund					
Purses					
Thoroughbred	776,318.79	810,282.28	-4.19%	851,953.14	-8.88%
Quarterhorse	611,893.51	638,663.48	-4.19%	671,508.41	-8.88%
Paint & Appaloosa	74,738.77	78,008.54	-4.19%	82,020.33	-8.88%
Breeding Development Fund					
Special Account					
Thoroughbred	163,943.10	171,115.51	-4.19%	179,915.57	-8.88%
Quarterhorse	234,342.19	244,594.53	-4.19%	257,173.43	-8.88%
Paint & Appaloosa	19,287.42	20,131.24	-4.19%	21,166.54	-8.88%
<u>Administration</u>					
Thoroughbred	9,643.71	10,065.62	-4.19%	10,583.27	-8.88%
Quarterhorse	8,679.34	9,059.06	-4.19%	9,524.94	-8.88%
Paint & Appaloosa	964.37	1,006.56	-4.19%	1,058.33	-8.88%
Benevolence					
Thoroughbred	4,821.86	5,032.81	-4.19%	5,291.63	-8.88%
Quarterhorse	4,339.67	4,529.53	-4.19%	4,762.47	-8.88%
Paint & Appaloosa	482.19	503.28	-4.19%	529.16	-8.88%
<u>Promotions</u>					
Thoroughbred	9,643.71	10,065.62	-4.19%	10,583.27	-8.88%
Quarterhorse	8,679.34	9,059.06	-4.19%	9,524.94	-8.88%
Paint & Appaloosa	964.37	1,006.56	-4.19%	1,058.33	-8.88%
Licensee	\$4,858,477.55	\$5,071,033.06	-4.19%	\$5,331,824.02	-8.88%



Gaming at Oklahoma Horse Racing Tracks Will Rogers Downs and Remington Park Prior Twelve Month Graph October 2023

